# Profile of the Cosmo Oil Group

Corporate Profile	(As of March 31, 2015)
Name	Cosmo Oil Co., Ltd.
Head office	1-1-1, Shibaura, Minato-ku, Tokyo 105-8528 Japan
Established	April 1, 1986
No. of employees	1,643
Refineries	Chiba, Yokkaichi, and Sakai
Branch offices	Sapporo, Sendai, Tokyo, Kanto-Minami, Nagoya, Osaka, Hiroshima, Takamatsu, and Fukuoka
Oil depots	36 locations (including 33 subcontractors)
Bases outside of Japan	Abu Dhabi (UAE); Beijing (China); Doha (Qatar); Huston, Texas (USA); London (UK); Singapore
Crude oil production volume	38,031 barrels per day
Crude oil throughput capacity	452,000 barrels per day
<b>Refinery operating rates</b>	84% (Fiscal 2014)
Service stations in Japan	3,133 (approx. 9% of all service stations in Japan)
Self-service stations in Japan	1,031 (approx. 11% of all self-service stations in Japan)

## **Sales Overview**

#### Sales Channels by Petroleum Product

Petroleum Product	Service Stations (Japan)	Companies in Japan <sup>1</sup>	Export from Japan
LP gas	٠	•	
Gasoline	•		٠
Naphtha		•	
Kerosene	٠	•	
Jet fuel		•	٠
Diesel fuel	٠		•
Heavy fuel oil A			•
Heavy fuel oil C		•	•
Asphalt		•	٠
1 Componios in Jana	n includo moi	or nowor utilition	and airlings

1. Companies in Japan include major power utilities and airlines.

41.8

-85.9

4.3

2013

Ordinary income Net income

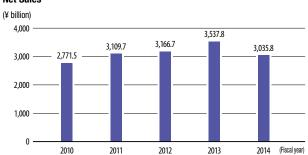
-49.6

-77.7

2014 (Fiscal year)

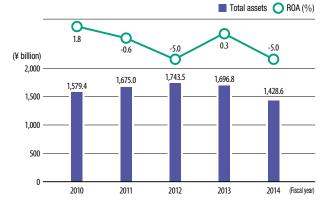
## **Consolidated Financial Results—Highlights**

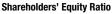
#### **Net Sales**



Total Assets and Return on Assets (ROA)

\_\_\_\_







Shareholders' Equity and Return on Equity (ROE)

61.4

-9.1

2011

48.4

2012

**Ordinary and Net Income** 

96.1

28.9

2010

(¥ billion)

100

50

0

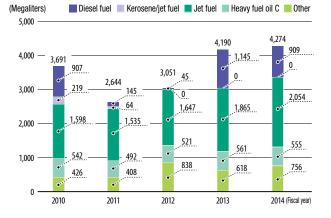
-50

-100

Shareholders' equity O ROA (%) **O** 8.9 С С -31.4 1.9 -2.8 -38.9 O (¥ billion) σ 400 332.7 316.9 300 231.9 230.5 200 167 2 100 0. 2010 2011 2012 2013 2014 (Fiscal year)

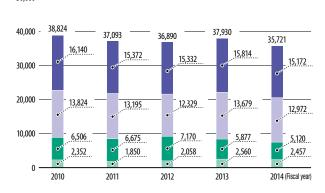
**Cash Flows** (¥ billion) Operating activities Investing activities 200 163.4 104.7 100 43.6 35.8 26.3 12.6 11.6 ٥ -21.0 -25.8 -30.1 -61.0 -73.1 -86.1 -100 -80.5 -178.9 -200 2010 2011 2012 2013 2014 (Fiscal year)

#### **Export Volumes**



#### **Non-Consolidated Sales Volume**





# Cosmo Oil Group Corporate Report 2015

#### **Editorial Policy**

The Cosmo Oil Group issues this report to communicate the Group's initiatives to stakeholders. The first half provides corporate information, and the second half outlines the Group's efforts to meet its corporate social responsibility (CSR) in accordance with the Cosmo Oil Group Code of Conduct and five priority items outlined in the Cosmo Oil Group CSR Initiative Policy (Fiscal 2013-2017).

This report was composed with reference to the G4 Sustainability Reporting Guidelines of the Global Reporting Initiative, with a focus on items with the greatest materiality for the businesses of the Cosmo Oil Group and stakeholders. Environmental performance data was calculated by referencing the Environmental Reporting Guidelines 2012 published by Japan's Ministry of the Environment.

#### **Cosmo Oil Group Corporate Report 2015 and the Website**

The Cosmo Oil Group publishes this report in two editions, with the aim of reaching out to as many stakeholders as possible: a printed version edited for ease of reading and comprehension, and a Web version with additional detailed data. Please visit the Cosmo Oil website to read the Web version of this report. CSR website www.cosmo-oil.co.jp/eng/csr/

#### **Period Covered**

April 1, 2014 to March 31, 2015 (including some reporting on fiscal 2015)

#### **Report Boundary**

This report includes information on the 24 Cosmo Oil Group companies covered by the CSR Initiative Policy, which are indicated by an asterisk in the list on pages 5-6. Data, however, that pertains only to Cosmo Oil or only to certain companies is footnoted to indicate this.

The Sakaide Refinery ceased refining operations and was reopened as the Sakaide Distribution Terminal in fiscal 2014.

#### Month of Issue

#### September 2015

Next issue (tentative): October 2016 (previous issue was in November 2014; report issued annually)

#### **Third Party Assured Data**

Check mark Ø indicates that a third party, KPMG AZSA Sustainability Co., Ltd., has provided assurance for the reliability of the data.

#### Inquiries

CSR Management Department, Corporate Risk Management Unit, Cosmo Oil Co., Ltd.

#### Email: cosmo\_csr@cosmo-oil.co.jp

We welcome any feedback you may have regarding this report or the social responsibility initiatives of the Cosmo Oil Group.

## Contents

Mess Profi Over	1 3 5			
CSR Initiatives of the Cosmo Oil Group		7		
Special Features: Core Businesses of the Cosmo Oil Group				
1	Initiatives in the Oil Exploration and Production Business	9		
2	Initiatives in the Supply Business	11		
3	Initiatives in the Marketing Business	13		
4	Initiatives in the Renewable Energy Business	15		
Report on Corporate Social				

# Responsibility Initiatives

Priority Item 1 Strict Safety Management Stakeholder Dialogue	17 19
Priority Item 2 Working with Integrity	22
Priority Item 3 Enhancing Human Rights/Personnel Policies Activity Report on Cosmos Project	26 28
Priority Item 4 Promoting Environmental Initiatives	29
Priority Item 5 Implementing Better Internal and External Communication	32
Independent Assurance Report	34